AO001 Cycling Knee Warmers

CUSTOMER: VERSION: 1

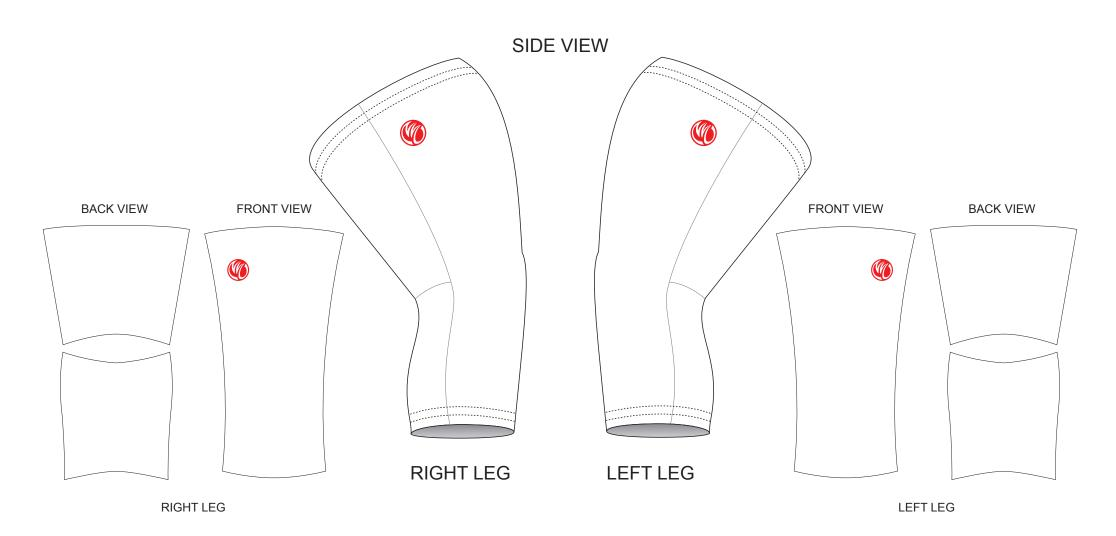
DESIGN REQUEST NUMBER: DATE: 00 / 00 / 2015

www.nimblewear.com sales@nimblewear.com



Three Panel Style

Please note that NIMBLEWEAR logo must appear on the thigh area.





- This template can be edited with vector graphic software programs. Adobe Illustrator CS5 is recommended.
 All logos must be provided in vector format and all fonts must be converted into outline.
 - The color on-screen may vary from the finished product. To confirm the color please refer to PANTONE® MATCHING SYSTEM FORMULA GUIDE Solid Coated.
 - We will try the best to match the PANTONE® colors when printing, but exact matching cannot be guaranteed, due to variation in temperature, humidity and materials.

AO002 Cycling Knee Warmers

CUSTOMER: VERSION: 1

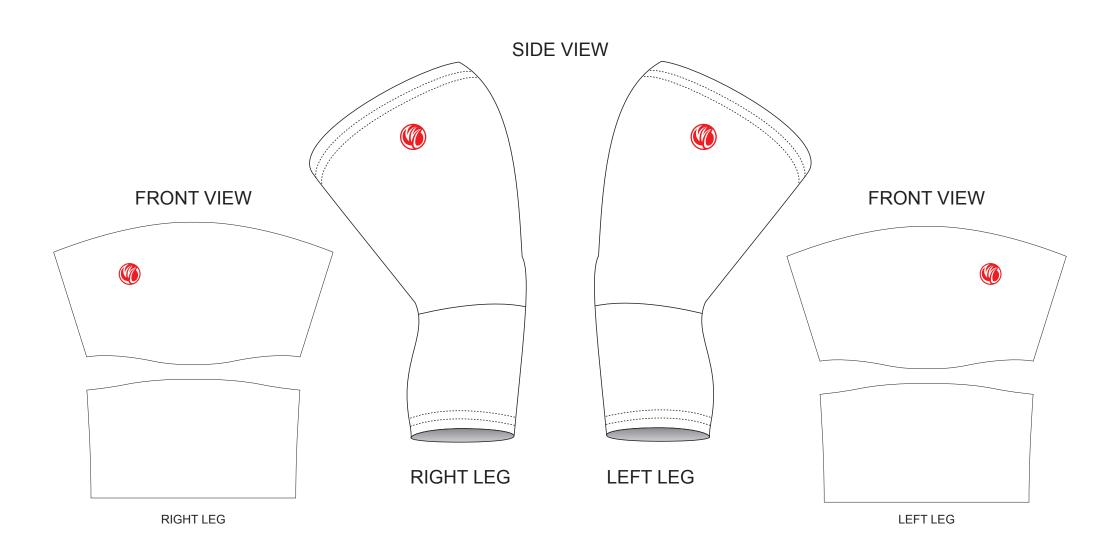
DESIGN REQUEST NUMBER: DATE: 00 / 00 / 2015

www.nimblewear.com sales@nimblewear.com



Two Panel Style

Please note that NIMBLEWEAR logo must appear on the thigh area.





- This template can be edited with vector graphic software programs. Adobe Illustrator CS5 is recommended.
- All logos must be provided in vector format and all fonts must be converted into outline.
- The color on-screen may vary from the finished product. To confirm the color please refer to PANTONE® MATCHING SYSTEM FORMULA GUIDE Solid Coated.
 - We will try the best to match the PANTONE® colors when printing, but exact matching connect be gueranted, due to varieties in temperature, hymidity, and materials.

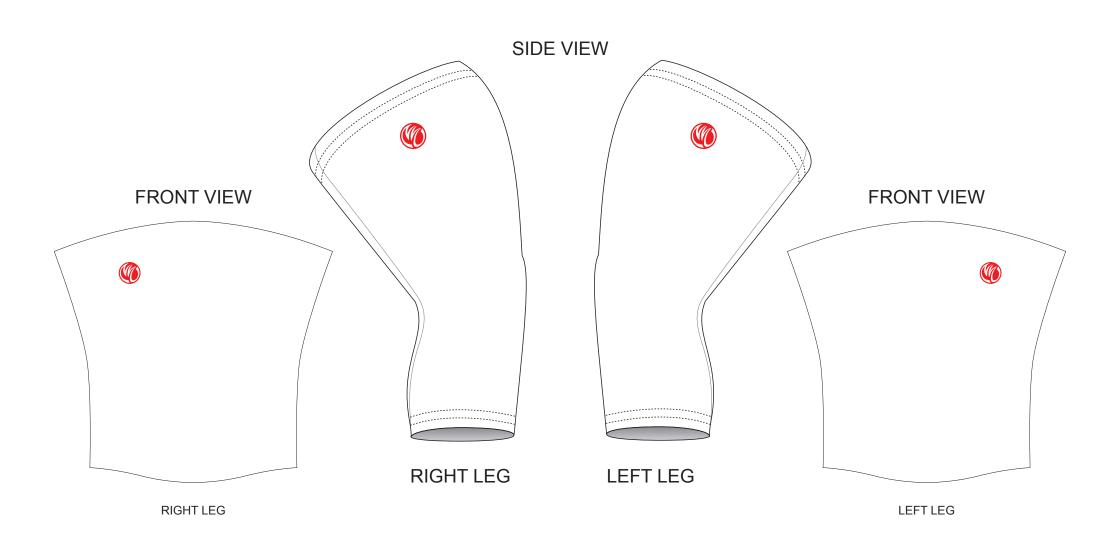
AO003 Cycling Knee Warmers

CUSTOMER: VERSION: 1 **DESIGN REQUEST NUMBER:** DATE: 00 / 00 / 2015 sales@nimblewear.com www.nimblewear.com



One Panel Style

Please note that NIMBLEWEAR logo must appear on the thigh area.





- - The color on-screen may vary from the finished product. To confirm the color please refer to PANTONE® MATCHING SYSTEM FORMULA GUIDE Solid Coated.
 - We will try the best to match the PANTONE® colors when printing, but exact matching