TAA01A Short Sleeve Cycling Jersey

RAGLAN Sleeve


CUSTOMER: **VERSION: 1**

DESIGN REQUEST NUMBER:

DATE: 00/00/2014



Please note that NIMBLEWEAR logo must appear on the upper chest area (left or right) and on the center of lower back for all the tops.



COLORS USED:

PANTONE® ? C



TAA02A Short Sleeve Cycling Jersey

RAGLAN Sleeve, with Power Band


CUSTOMER: **VERSION: 1**

DESIGN REQUEST NUMBER:

DATE: 00/00/2014



Please note that NIMBLEWEAR logo must appear on the upper chest area (left or right) and on the center of lower back for all the tops.



COLORS USED:

PANTONE® ? C PANTONE® ? C

PANTONE® ? C

PANTONE® ? C

PANTONE® ? C

PANTONE® ? C



TAA03A Short Sleeve Cycling Jersey

SET-IN Sleeve

CUSTOMER: **VERSION: 1**

DESIGN REQUEST NUMBER:

DATE: 00/00/2014



Please note that NIMBLEWEAR logo must appear on the upper chest area (left or right) and on the center of SECTION SECTIO RIGHT SLEEVE LEFT SLEEVE COLLAR MANAGER STREET RIGHT SIDE PANEL LEFT SIDE PANEL

COLORS USED:

PANTONE® ? C PANTONE® ? C

PANTONE® ? C

PANTONE® ? C

PANTONE® ? C

PANTONE® ? C

FRONT

PANTONE® ? C





BACK

TAA04A Short Sleeve Cycling Jersey


SET-IN Sleeve, with Power Band

CUSTOMER: **VERSION: 1**

DESIGN REQUEST NUMBER:

DATE: 00/00/2014

Custom Technical Apparel



COLORS USED:

PANTONE® ? C



TAA05AW Short Sleeve Cycling Jersey

RAGLAN Sleeve, WOMEN

CUSTOMER: **VERSION: 1**

DESIGN REQUEST NUMBER:

DATE: 00/00/2014



Please note that NIMBLEWEAR logo must appear on the upper chest area (left or right) and on the center of lower back for all the tops.

VOLUME OF THE PROPERTY OF THE RIGHT SLEEVE COLLAR WORTH THE STATE OF RIGHT SIDE PANEL LEFT SIDE PANEL



COLORS USED:

PANTONE® ? C PANTONE® ? C

PANTONE® ? C

PANTONE® ? C

PANTONE® ? C

PANTONE® ? C

FRONT



TAA06AW Short Sleeve Cycling Jersey

RAGLAN Sleeve, with Power Band, WOMEN

CUSTOMER: **VERSION: 1**

DESIGN REQUEST NUMBER:

DATE: 00/00/2014

Custom Technical Apparel

Please note that NIMBLEWEAR logo must appear on the upper chest area (left or right) and on the center of lower back for all the tops. VOLUME OF THE PROPERTY OF THE RIGHT SLEEVE LEFT SLEEVE COLLAR MANUFACTOR S X 8 8 RIGHT SIDE PANEL LEFT SIDE PANEL **FRONT BACK**

COLORS USED:

PANTONE® ? C





TAA07AW Short Sleeve Cycling Jersey

SET-IN Sleeve, WOMEN

RIGHT SLEEVE


CUSTOMER: **VERSION: 1**

DESIGN REQUEST NUMBER:

DATE: 00/00/2014

Custom Technical Apparel

Please note that NIMBLEWEAR logo must appear on the upper chest area (left or right) and on the center of lower back for all the tops.





COLORS USED:

PANTONE® ? C PANTONE® ? C

PANTONE® ? C

PANTONE® ? C

PANTONE® ? C

PANTONE® ? C





TAA08AW Short Sleeve Cycling Jersey

SET-IN Sleeve, with Power Band, WOMEN

CUSTOMER: _____ VERSION: 1

DESIGN REQUEST NUMBER:

____ DATE: 00 / 00 / 2014

Custom Technical Apparel

/ww.nimblewear.com sales@nimblewear.co

Please note that NIMBLEWEAR logo must appear on the upper chest area (left or right) and on the center of lower back for all the tops. VOLUME OF THE PROPERTY OF THE RIGHT SLEEVE LEFT SLEEVE COLLAR WORTHING OF STREET RIGHT SIDE PANEL LEFT SIDE PANEL

COLORS USED:

PANTONE® PANTONE® ? C ? C

TONE® PANTO

PANTONE® ? C

PANTONE® ? C

PANTONE® ? C

PANTONE® ? C

FRONT

PANTONE® ? C

COLLAR OPTIONS:





BACK

- Inis template can be edited with vector graphic software programs. Adobe illustrator G55 is recommended

 All logger must be provided in vector format and all facts must be converted into outline.
- All logos must be provided in vector format and all fonts must be converted into outline.
- The color on-screen may vary from the finished product. To confirm the color please refer PANTONE® MATCHING SYSTEM FORMULA GUIDE Solid Coated.
 - Ve will try the best to match the PANTONE® colors when printing, but exact match cannot be guaranteed, due to variation in temperature, humidity and materials.

TAA09C Short Sleeve Cycling Jersey


PRO Cutting, RAGLAN Sleeve

CUSTOMER: **VERSION: 1**

DESIGN REQUEST NUMBER:

DATE: 00/00/2014

Custom Technical Apparel



COLORS USED:

PANTONE® ? C PANTONE® ? C

PANTONE® ? C

PANTONE® ? C

PANTONE® ? C

PANTONE® ? C




TAA10C Short Sleeve Cycling Jersey

PRO Cutting, RAGLAN Sleeve, with Power Band

CUSTOMER: **VERSION: 1**

DESIGN REQUEST NUMBER: DATE: 00/00/2014





COLORS USED:

PANTONE® ? C PANTONE® ? C

PANTONE® ? C

PANTONE® ? C

PANTONE® ? C

PANTONE® ? C



TAA11C Short Sleeve Cycling Jersey

PRO Cutting, RAGLAN Sleeve

CUSTOMER: _____ VERSION: 1


DESIGN REQUEST NUMBER:

DATE: 00/00/2014

um.



vw.nimblewear.com sales@nimblev



COLORS USED:

PANTONE® ? C ? C

TONE® PAN

PANTONE® ? C

PANTO ? C

PANTONE® ? C

PANTONE® ? C

PANTONE® ? C

PANTONE® ? C



- his template can be edited with vector graphic software programs. Adobe Illustrator CS5 is recommended

 All logos must be provided in vector format and all foots must be converted into outline
- The color on-screen may vary from the finished product. To confirm the color please refer I PANTONE[®] MATCHING SYSTEM FORMULA GUIDE Solid Coated.
 - We will try the best to match the PANTONE® colors when printing, but exact match cannot be guaranteed, due to variation in temperature, humidity and materials.

TAA12C Short Sleeve Cycling Jersey

PRO Cutting, RAGLAN Sleeve, with Power Band

CUSTOMER: Bostic **DESIGN REQUEST NUMBER:**

DATE: 00/00/2014

BACK

VERSION: 1



Please note that NIMBLEWEAR logo must appear on the upper chest area (left or right) and on the center of lower back for all the tops. C8H10N4O2C8H10N4O2 RIGHT SLEEVE LEFT SLEEVE SECTION OF STREET **COLLAR** RIGHT MESH UNDERARM PANEL LEFT MESH UNDERARM PANEL velo velo MACCHIATO RIGHT SIDE PANEL LEFT SIDE PANEL

COLORS USED:













FRONT





TAA13C Short Sleeve Cycling Jersey

PRO Cutting, SET-IN Sleeve

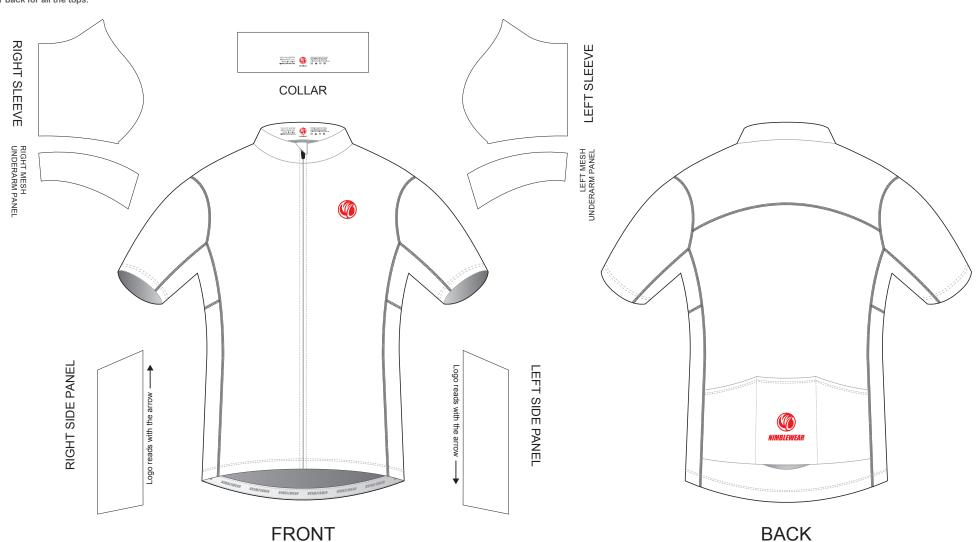
CUSTOMER: **VERSION: 1**

DESIGN REQUEST NUMBER:

DATE: 00/00/2014



Please note that NIMBLEWEAR logo must appear on the upper chest area (left or right) and on the center of lower back for all the tops.



COLORS USED:

PANTONE® ? C PANTONE® ? C

PANTONE® ? C

PANTONE® ? C

PANTONE® ? C

PANTONE® ? C



TAA14C Short Sleeve Cycling Jersey

PRO Cutting, SET-IN Sleeve, with Power Band

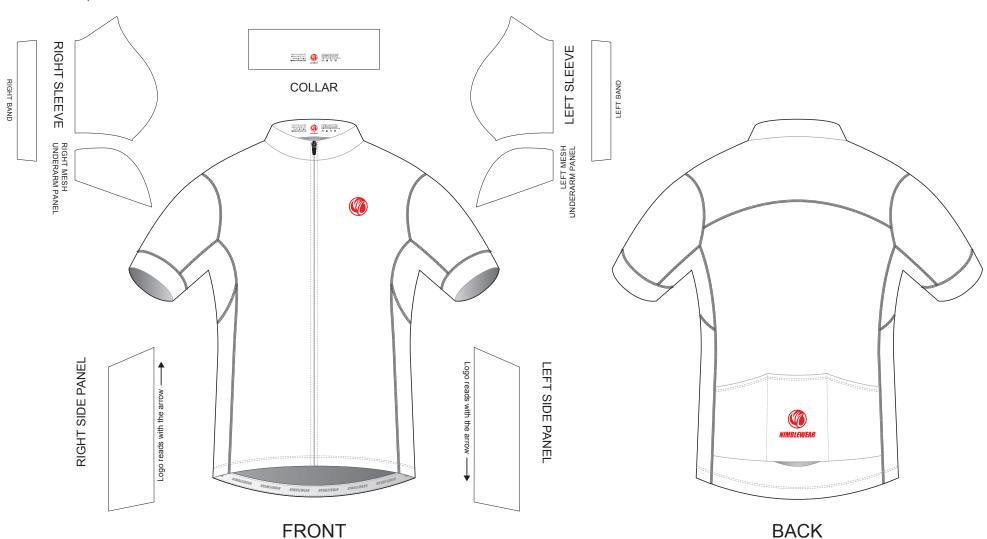
CUSTOMER: **VERSION: 1**

DESIGN REQUEST NUMBER:

DATE: 00/00/2014



Please note that NIMBLEWEAR logo must appear on the upper chest area (left or right) and on the center of lower back for all the tops.



COLORS USED:

PANTONE® ? C PANTONE® ? C

PANTONE® ? C

PANTONE® ? C

PANTONE® ? C

PANTONE® ? C

PANTONE® ? C





TAA15B Short Sleeve Cycling Jersey

RAGLAN Sleeve

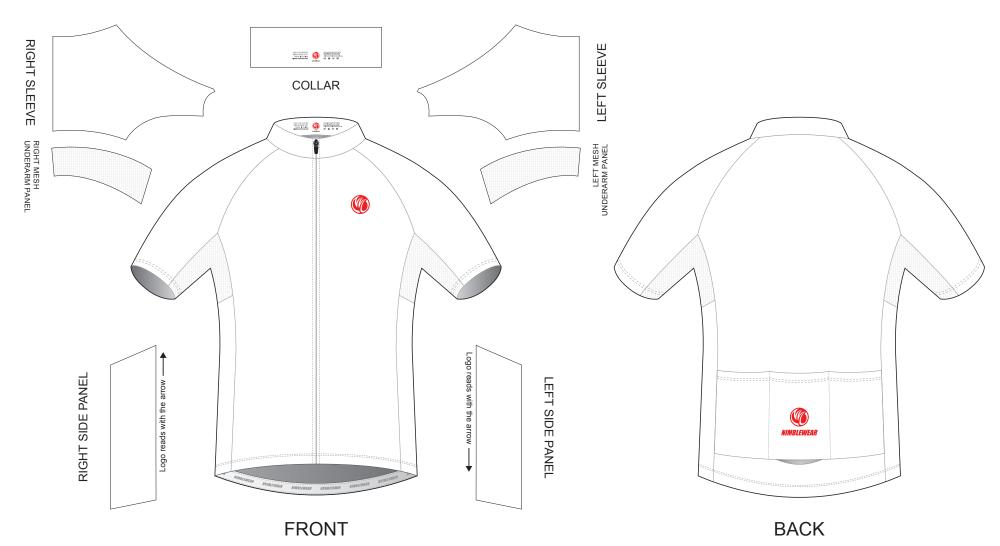
CUSTOMER: _____ VERSION: 1

DESIGN REQUEST NUMBER: _____ DATE: 00 / 00 / 2014

sales@nimblewear.com



Please note that NIMBLEWEAR logo must appear on the upper chest area (left or right) and on the center of lower back for all the tops.



COLORS USED:

PANTONE® ? C ? C

ONE®

PANTONE® ? C PANTONE® ? C

PANTONE® ? C

ANTONE® C

PANTONE® PANTONE® ? C ? C



- This template can be edited with vector graphic software programs. Adobe Illustrator CS5 is recommended

 All logge must be provided in vector formet and all fonts must be converted into outline.
- All logos must be provided in vector format and all fonts must be converted into outline.

 The color operage may very from the finished product. To confirm the color place
- We will try the best to match the PANTONE® colors when printing, but exact matching.

TAA16B Short Sleeve Cycling Jersey

RAGLAN Sleeve, with Power Band

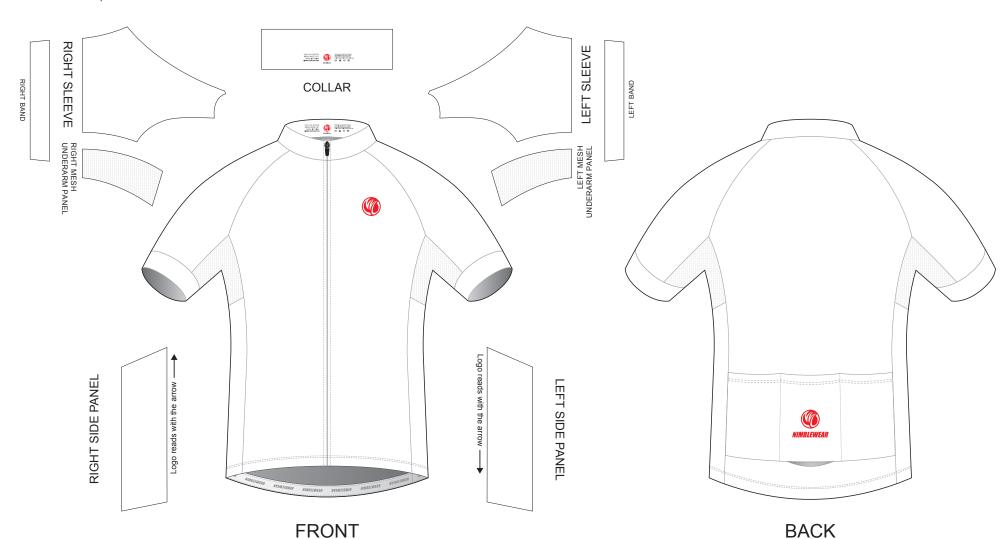
CUSTOMER: **VERSION: 1**

DESIGN REQUEST NUMBER:

DATE: 00/00/2014



Please note that NIMBLEWEAR logo must appear on the upper chest area (left or right) and on the center of lower back for all the tops.



COLORS USED:

PANTONE® ? C PANTONE® ? C

PANTONE® ? C

PANTONE® ? C

PANTONE® ? C

PANTONE® ? C

PANTONE® ? C



TAA17B Short Sleeve Cycling Jersey

RAGLAN Sleeve

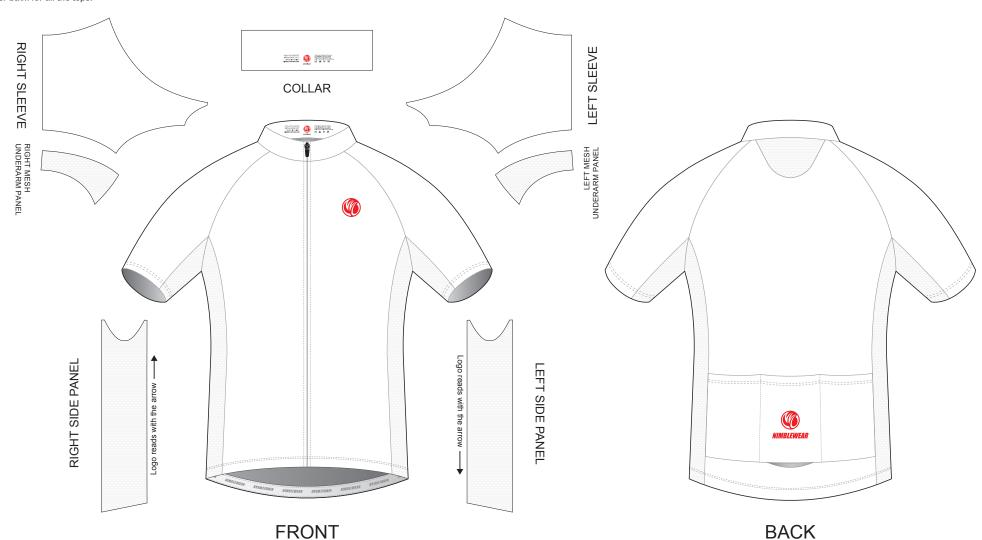
CUSTOMER: **VERSION: 1**

DESIGN REQUEST NUMBER:

DATE: 00/00/2014



Please note that NIMBLEWEAR logo must appear on the upper chest area (left or right) and on the center of lower back for all the tops.



COLORS USED:

PANTONE® ? C



TAA18B Short Sleeve Cycling Jersey

RAGLAN Sleeve, with Power Band

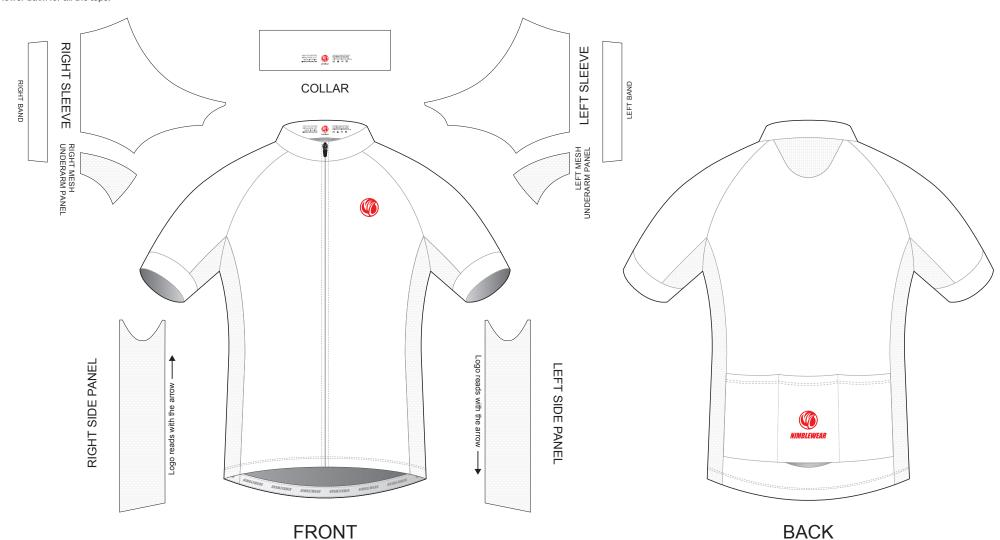
CUSTOMER: **VERSION: 1**

DESIGN REQUEST NUMBER:

DATE: 00/00/2014



Please note that NIMBLEWEAR logo must appear on the upper chest area (left or right) and on the center of lower back for all the tops.



COLORS USED:

PANTONE® ? C PANTONE® ? C

PANTONE® ? C

PANTONE® ? C

PANTONE® ? C

PANTONE® ? C



TAA19B Short Sleeve Cycling Jersey

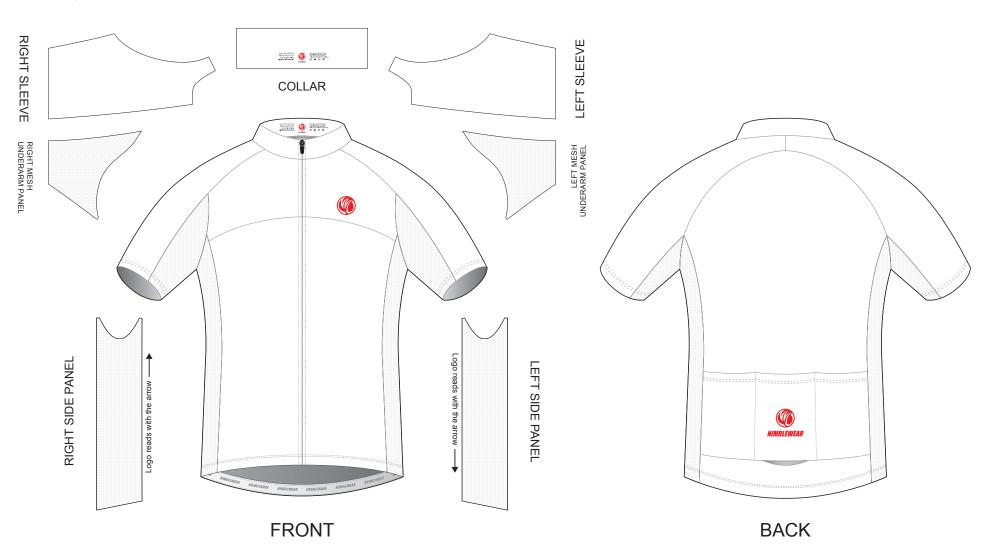
RAGLAN Sleeve

CUSTOMER: **VERSION: 1**

DESIGN REQUEST NUMBER: DATE: 00/00/2014



Please note that NIMBLEWEAR logo must appear on the upper chest area (left or right) and on the center of lower back for all the tops.



COLORS USED:

PANTONE® ? C PANTONE® ? C

PANTONE® ? C

PANTONE® ? C

PANTONE® ? C

PANTONE® ? C







TAA20B Short Sleeve Cycling Jersey

RAGLAN Sleeve, with Power Band

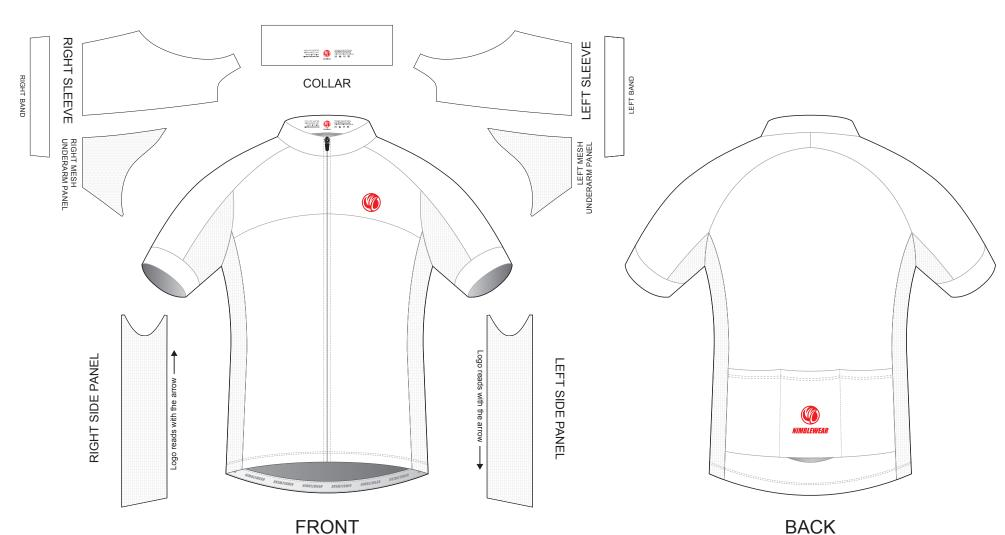
CUSTOMER: **VERSION: 1**

DESIGN REQUEST NUMBER:

DATE: 00/00/2014



Please note that NIMBLEWEAR logo must appear on the upper chest area (left or right) and on the center of lower back for all the tops.



COLORS USED:

PANTONE® ? C PANTONE® ? C

PANTONE® ? C

PANTONE® ? C

PANTONE® ? C

PANTONE® ? C

PANTONE® ? C



TAA21B Short Sleeve Cycling Jersey


RAGLAN Sleeve

CUSTOMER: _____ VERSION: 1

DESIGN REQUEST NUMBER: _____ DATE: 00 / 00 / 2014



Please note that NIMBLEWEAR logo must appear on the upper chest area (left or right) and on the center of lower back for all the tops.



COLORS USED:

PANTONE® PANTONE® ? C ? C

TONE® PA

PANTONE® PAN

PANTONE® ? C

PANTONE® ? C

PANTONE® ? C

PANTONE® ? C



- is template can be edited with vector graphic software programs. Adobe Illustrator CS5 is recommende

 All logos must be provided in vector format and all fonts must be converted into outline.
- The color on-screen may vary from the finished product. To confirm the color please refer to PANTONE® MATCHING SYSTEM FORMULA GUIDE Solid Coated.
 - Ve will try the best to match the PANTONE* colors when printing, but exact match cannot be guaranteed, due to variation in temperature, humidity and materials.

TAA22B Short Sleeve Cycling Jersey


RAGLAN Sleeve, with Power Band

CUSTOMER: **VERSION: 1**

DESIGN REQUEST NUMBER:

DATE: 00/00/2014

Custom Technical Apparel



COLORS USED:

PANTONE® ? C



TAA23B Short Sleeve Cycling Jersey

RAGLAN Sleeve

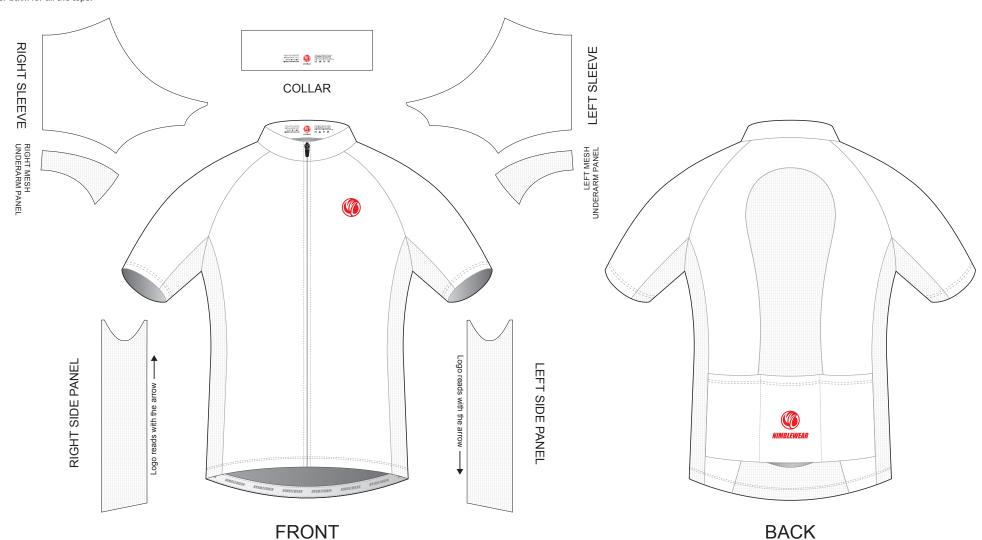
CUSTOMER: **VERSION: 1**

DESIGN REQUEST NUMBER:

DATE: 00/00/2014



Please note that NIMBLEWEAR logo must appear on the upper chest area (left or right) and on the center of lower back for all the tops.



COLORS USED:

PANTONE® ? C PANTONE® ? C

PANTONE® ? C

PANTONE® ? C

PANTONE® ? C

PANTONE® ? C



TAA24B Short Sleeve Cycling Jersey

RAGLAN Sleeve, with Power Band


CUSTOMER: **VERSION: 1**

DESIGN REQUEST NUMBER:

DATE: 00/00/2014



Please note that NIMBLEWEAR logo must appear on the upper chest area (left or right) and on the center of lower back for all the tops.



COLORS USED:

PANTONE® ? C PANTONE® ? C

PANTONE® ? C

PANTONE® ? C

PANTONE® ? C

PANTONE® ? C



TAA25B Short Sleeve Cycling Jersey

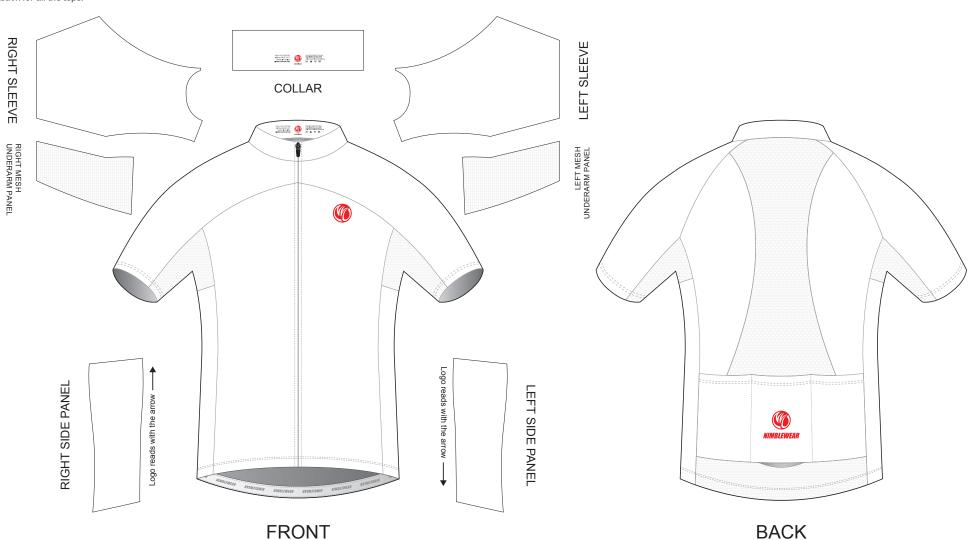
RAGLAN Sleeve

CUSTOMER: **VERSION: 1**

DESIGN REQUEST NUMBER: DATE: 00/00/2014



Please note that NIMBLEWEAR logo must appear on the upper chest area (left or right) and on the center of lower back for all the tops.



COLORS USED:

PANTONE® ? C PANTONE® ? C

PANTONE® ? C

PANTONE® ? C

PANTONE® ? C

PANTONE® ? C

PANTONE® ? C



TAA26B Short Sleeve Cycling Jersey

RAGLAN Sleeve, with Power Band


CUSTOMER: _____ VERSION: 1

DESIGN REQUEST NUMBER:

DATE: 00/00/2014

sales@nimblewear.com





COLORS USED:

PANTONE® PANTONE® ? C ? C

PANTONI ? C

PANTONE® ? C

PANTONE® ? C PANTONE® ? C

TONE® PANTONE®

PANTONE®

COLLAR OPTIONS:



This template can be edited with vector graphic software programs. Adobe Illustrator CS5 is recommended

* All logos must be provided in vector format and all fonts must be converted into outline.

 The color on-screen may vary from the finished product. To confirm the color please refer to PANTONE® MATCHING SYSTEM FORMULA GUIDE Solid Coated.

We will try the best to match the PANTONE* colors when printing, but exact mat cannot be guaranteed, due to variation in temperature, humidity and materials.